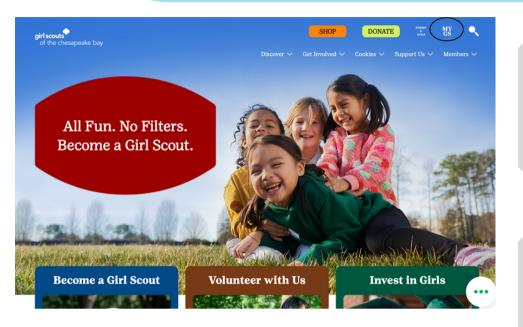
How to Renew for Families



Forticipation

Contact Council

Log Out

Participation

Troop Support Volunteer

On/30/2021

Add a new role > Add a troop >

Edit profile / Change my participation =

Exp. date Program level Status

On/30/2021 Na • N CART

On/30/2021 On/24/2023 • N CART

Add a new role > Add a troop >

Edit profile / Change my participation =

Edit profile / Change my participation =

Participation

Membership On/30/2021 on/24/2023 • N CART

Add a new role > Add a troop >

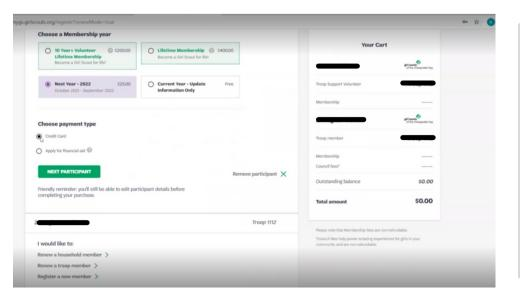
Add a troop >

Add a troop >

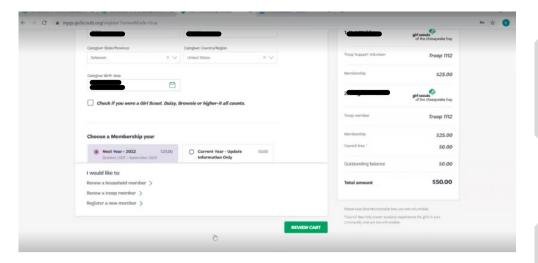
Add a troop >

Add a troop >

- 1. Head on over to <u>GSCB.org</u> to get started.
- 2. At the top of the tabs on our website, you will see a tab labeled "MY GS". Click there to begin.
 - 3. Click on "My Account" at the top of the page and then "My Household" on the left hand side.
- 4. Check the box next to Membership for anyone in your household who you are renewing. For volunteers, check the box next to your volunteer role if you are continuing that role.
- 5. Click "Add Renewal" in the bottom right corner.



- 6. You will come to a section to confirm your member details. Make sure everything is accurate before you scroll.
- 7. At the bottom of the page, you will select the type of membership you would like for the upcoming year. You will scroll down to the "Select Payment Type" section. If you are renewing multiple members, you will hit the "Next Participant" button.



- C a mygagriscouts org/order-confirmation ind=02616004

 C buck

 ABOUT GIRL SCOUTS

 OUR PROGRAM

 SHOP

 COOKIES

 FOR ADULTS

 FOR GIRLS

 C buck

 Search

 Add details

 Review cart

 Make payment

 Finish

 Thanks for renewing,

 Code and a sea recommend to appear in your account, in the meantime, make yourself at home by customizing your settings.

- 8. You will repeat the steps above, and hit the "Submit Member Details" button.
- 9. Your final step is next-you will now "Review Your Cart".
- 10. In the "Review Your Cart" section, you will make sure all your details for members you are renewing are accurate. In this step you will enter your Payment Details.
- 11. You can also make a donation, use a discount or promotional code, and see your final amount due.
- 12. You will check the "I agree to the Girl Scout Promise and Law" button, which is required.
- 13. You will then enter your payment details & finally, submit your details.

14. You made it to the final step! In this section you can print a receipt for your records. You will also receive a confirmation email. Thank you for renewing your Girl Scout(s) and you for another wonderful year!